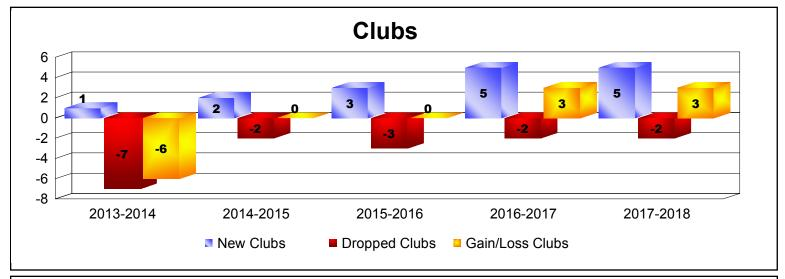
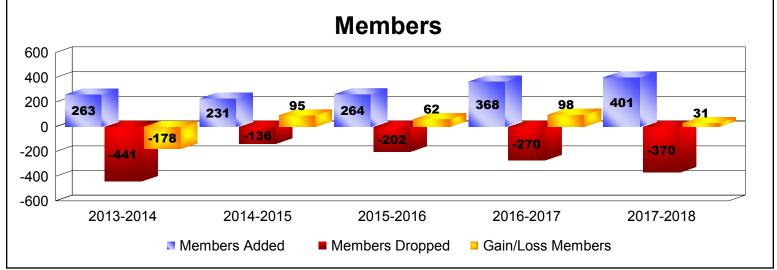
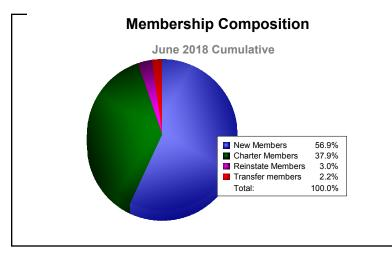
District 4 L3

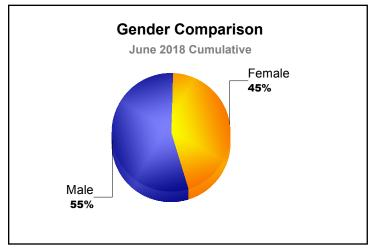
As of June 2018 Cumulative

Year	New Clubs	Dropped Clubs	Gain/ Loss Clubs	New Members	Charter Members	Reinstate Members	Transfer Members	Total Member Added	Total Members Dropped	Gain/ Loss Members
2013-2014	1	-7	-6	132	36	85	10	263	-441	-178
2014-2015	2	-2	0	159	61	10	1	231	-136	95
2015-2016	3	-3	0	162	90	3	9	264	-202	62
2016-2017	5	-2	3	218	126	13	11	368	-270	98
2017-2018	5	-2	3	228	152	12	9	401	-370	31
Average	3	-3	0	180	93	25	8	305	-284	22









MBR0065 Page 1 of 1 8/27/2018 9:20:55AM